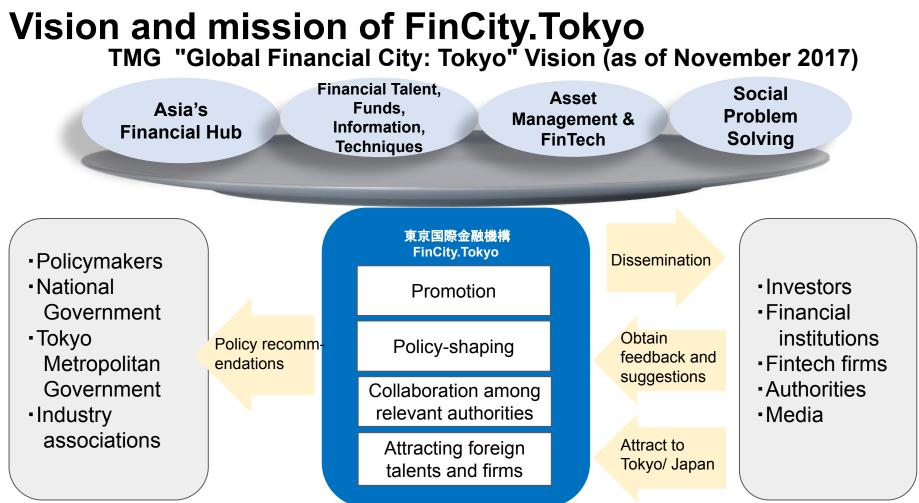


Introduction of FinCity.Tokyo

FinCity.Tokyo As of January 2024

Copyright@2024 FinCity.Tokyo all reserved



Copyright @ 2024 FinCity.Tokyo all rights reserved.

FinCity.Tokyo members

~54 legal entities and organisations, including the Tokyo Metropolitan Government, industry associations, financial institutions, institutional investors and service providers, are participating in FinCity.Tokyo





Global Asset Allocator Survey Report for Emerging Manager Allocation

January 2024

Executive Summary

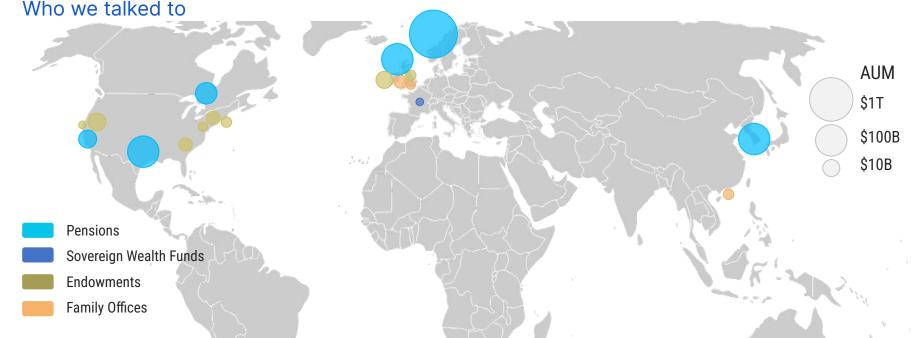
- Global Asset Allocators Interviewed
 - 18 global asset allocators, representing total AUM of \$3.3 Trillion
- Global Asset Allocators' EM Allocation Strategy
 - Mega asset allocators such as public pension funds and sovereign wealth funds usually have a dedicated Emerging Manager Program (EMP), and others do EM investments within an existing framework
 - All agree definition of EM is AUM less than \$1B for public market and fund 1 or 2 for private market
 - Close to 90% agree the primary goal for EM investment is for higher return
 - Close to half give discretionary investment power to investment team if ticket size is less than \$50M
 - The minimum investment ticket size is around \$50M
 - If invested through EMP, the EM is usually required to scale up to a core manager within 3 to 5 years
 - More than 80% source EMs primarily through an in-house team
- Interest in Japanese Emerging Managers
 - Global investors have a strong interest in Japanese/Asian Equity and Private Equity
 - Communication could be the biggest barrier for overseas investors to invest into Japanese EM

Global Asset Allocators' Emerging Manager Investment

- Why allocate to EM?
- How to source EM?
- How big is the ticket size?

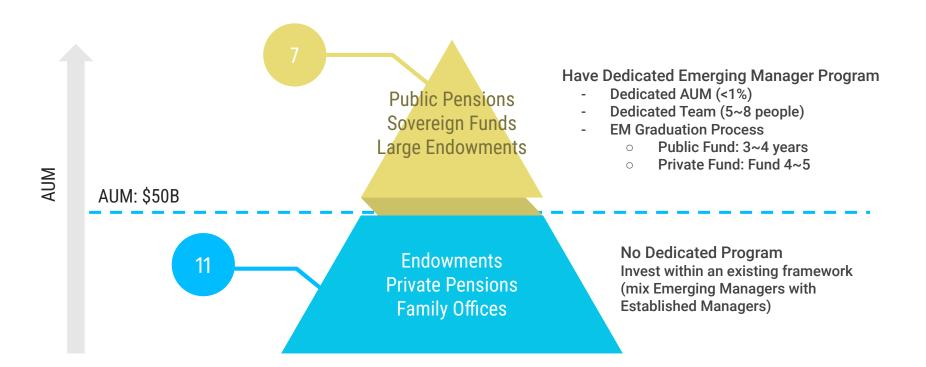


Asset Allocators Interviewed for this Survey



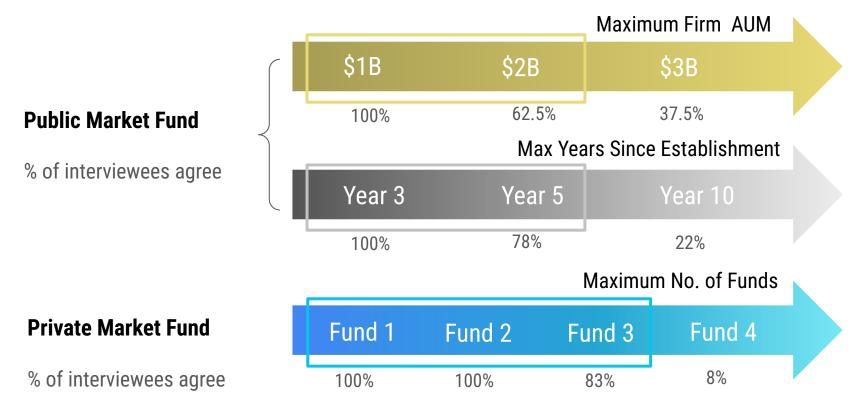
- We interviewed 18 global asset allocators, consisting of 44% endowment, 33% pension, 17% family office and 6% sovereign wealth fund
- The total AUM of asset allocators interviewed this year surpassed \$3 trillion

Large Allocators have Dedicated Emerging Manager Programs Size of AUM is the Deciding Factor for Having an EMP or Not



FinEity.Tekye | 8

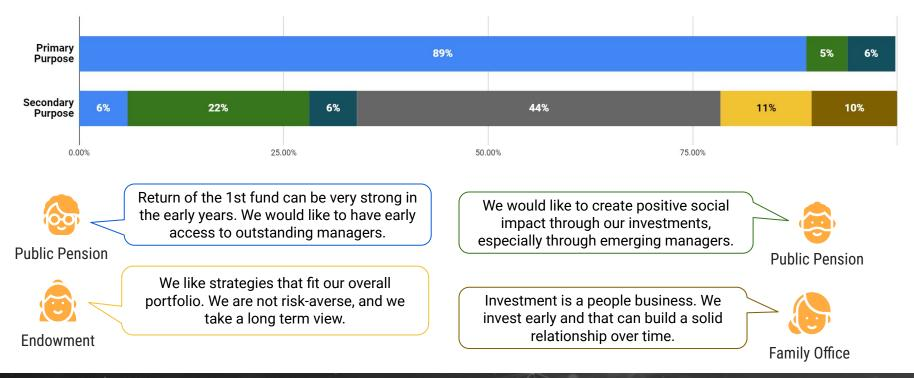
Definition of an Emerging Manager



Invest in EM for Return, Social Impact and Diversification Return seeking is the dominating reason for an EM allocation

Purpose of EM Allocation





FinLity.

Strong In-House Investment Capability is Required

Statistics of In-House Team Activities

88%

EMs are Sourced by an In-House Investment Team

Instead of relying on placement agents or consultants, most of EM sourcing are done by the in-house investment team directly.

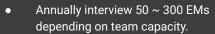
• Join EM matching events

- Referral from existing managers or peer LPs
- Research on EM databases
- Travel to meet with EMs globally

150+

EMs are Interviewed by Investment Team Annually

The in-house investment team interviews and tracks large numbers of EMs in order to select the best for investment.



 On average, 1 out of 50 EMs interviewed will be selected for investment.



Investment Team Has Discretionary Authority

Close to half of investment teams can make discretionary investment decisions under a certain threshold.

- The threshold is \$50M ~ \$150M depending on the organization.
- The investment team will have more freedom to allocate into smaller managers including EM.

FinLity, le

Copyright © 2024 FinCity. Tokyo All rights reserved.

EM Sourcing Methods

How to find good EMs

- In-House investment teams primarily source EMs through referrals and events
 - Referral from peer LPs or existing managers
 - Events including dedicated emerging manager events and general events such as cap intro
 - Inbound including direct sales or website form
- Reliance on external sources (e.g. consultant and placement agents) only counts for 12%



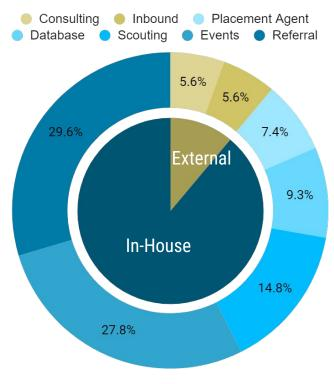
We have met over 170 emerging managers in 2023. We are constantly sourcing candidates through various channels.

Public Pension

We have global presence including in the APAC region. We conduct extensive manager searches through our in-house team.



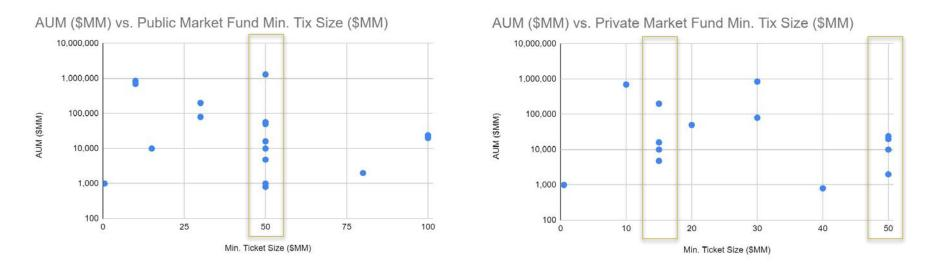
EM Sourcing Methods



FinLity

Minimum Ticket Size

\$50M is the most common min. ticket size for EM allocations



- Regardless of the size of asset allocator, the min. ticket size for public market fund is often set at \$50M
- Private market fund min. ticket size concentrates at \$15M and \$50M
- Public Market Funds on average have a larger min. ticket size than Private Market Funds

Allocations into Emerging Managers from Japan

- Is there interest in Japan based EM?
- What are the most popular strategies?
- What are the leading allocation barriers?



Outside Interest In Japanese EMs

Public Equity Long-Short and Private Equity are in high demand

- 100% of asset allocators interviewed were interested in Japan based Emerging Managers
- Equity Long/Short (including activist and event driven) and Private Equity drew the most interest
- Few were interested in VC, due to lack of unicorn exists.
- None is interested in Japanese Fixed Income Strategy



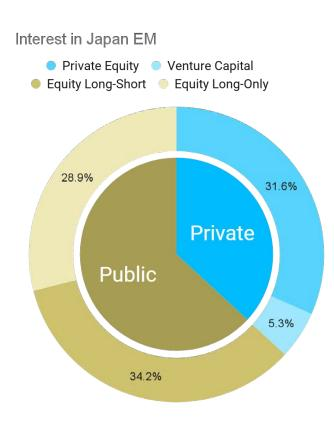
We have been always looking for investment opportunities in the Japan market.

Endowment

We have offices in APAC. And we travel to Japan 3 to 4 times a year to meet with managers.



Public Pension



-inLity

EM Selection Criteria

Investment Strategy and Team Background are Top Criteria

- An unique investment strategy and a solid background of the CIO and investment team are the top criteria
- Track record is not an essential requirement
 - Most asset allocators will do seed investment



We would like to see how the EM's strategy can contribute to our overall portfolio.

Public Pension

The CIO's background, skillset and pedigree are the most important criteria.

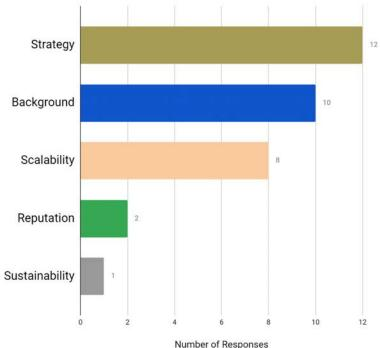


()

We expect the EM to grow into a Core Manager within a few years time. Then we will scale up the investment by 5~10 times.

Endowment





Copyright © 2024 FinCity. Tokyo All rights reserved.

Barriers to Investing in Japan EMs

Communication is the top barrier

We do not know Japan well, so will ask many questions. But due to language and business cultural differences we often can't get clear and adequate explanations from Japan based managers.



Family Office



We have invested in a Japanese EM, but we do not often see high quality managers from Japan.

Endowment

We haven't found many unique strategies that can make a difference in our portfolio from Asia, including Japan.



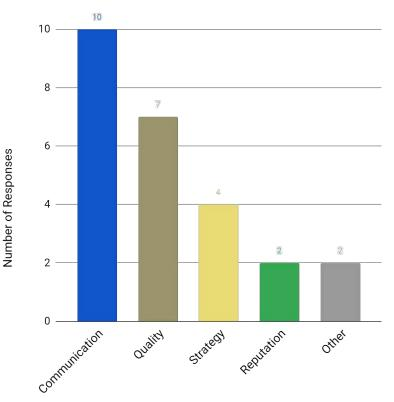
Public Pension

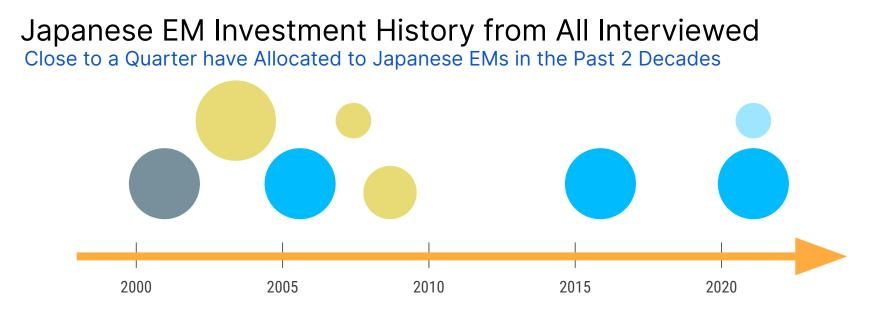


Japan based managers are not well known in my country. I worry about reputational risk when selecting EMs from Japan.

Public Pension

Barriers for Japan EM Investment





- 23.5% of the asset allocators interviewed have invested into Japanese EM since year 2000
- 11.8% of the asset allocators interviewed have invested into more than 1 Japanese EMs



FinLity, lok



🕐 Visual Alpha

The global asset allocator survey about emerging manager allocation is conducted by FinCity.Tokyo and Visual Alpha from June through December 2023. Visual Alpha is commissioned by FinCity.Tokyo to create this report based on the data collected from the surveys. For questions regarding the survey and this report please reach out to emp@visual-alpha.com.